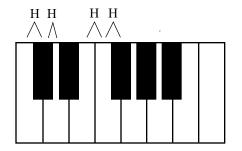
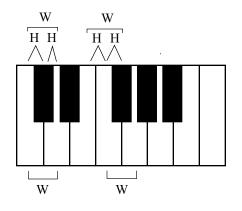
## Half Steps and Whole Steps I

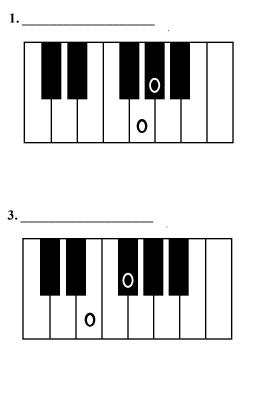
The **half step** (H) is the smallest interval used in traditional Western music. The piano keyboard is arranged in half steps; the distance between two adjacent keys on the piano is a half step.

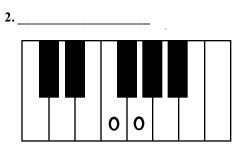


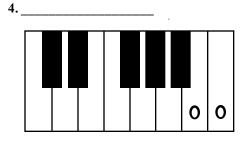
The **whole step** (W) is an interval made by combining two half steps.

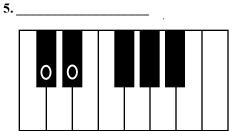


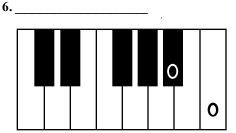
Using the keyboards below, write the interval (whole step or half step) that is created by the Os.











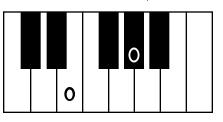
Finale® Worksheets, Copyright © 2009 by MakeMusic, Inc.

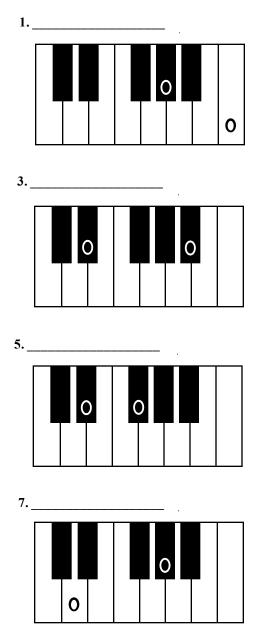
MakeMusic grants permission to duplicate this worksheet for non-profit, educational use only, provided each copy includes this copyright notice. Copies may not be sold or included in any materials offered for sale to the general public.

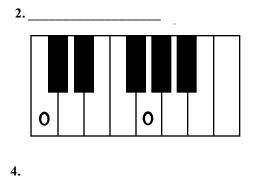
## Half Steps and Whole Steps II

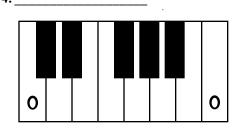
Using the keyboards below, write the interval in whole step and half steps that is created by the Os.

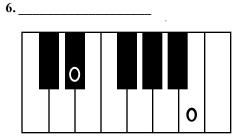
Example: 2 whole steps



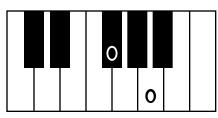








8.\_



Finale® Worksheets, Copyright © 2009 by MakeMusic, Inc.

MakeMusic grants permission to duplicate this worksheet for non-profit, educational use only, provided each copy includes this copyright notice. Copies may not be sold or included in any materials offered for sale to the general public.